

2013

ICCA Statistics Report

Country & City Rankings

International Association Meetings Market



WE PRODUCE MEMORABLE MEETINGS, THAT'S WHY WE EXIST!



POWER OF KNOWLEDGE POWER OF EXPERIENCE POWER OF VISION

GLOBALLY PROVIDING PEACE OF MIND SINCE 1991



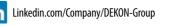














The International Association Meetings Market 2013

Abstract for international associations, press, universities, students, and consultants

© June 2014. Copying this report, or any portion of it, is strictly prohibited without the prior approval of ICCA. ICCA makes every effort to ensure the accuracy of published material, but cannot be held liable for errors, misprints or out of date information in this publication. ICCA is not responsible for any conclusions drawn from this report.

For more information on ICCA please visit www.iccaworld.com

ICCA Business Partners:





















Introduction

With the release of the 2013 country and city rankings ICCA is reporting another year of continued strength in the international association meetings market.

11,685 regularly occurring association meetings which rotate between at least three countries were identified by ICCA members and ICCA's in-house research team as having taken place during 2013, 535 more than identified a year previously.

It shouldn't be surprising that our 2013 figures have demonstrated the strength of the international association meetings sector, since the overall picture for our industry is significantly better than has been the case for quite some time. But it should be remembered that this is a sector that has shown significant growth in every single year since the financial crisis hit the world economy in 2008. The international association meetings sector is a solid, reliable performer, in good times and bad, and the longer term trends are the most critically important factors when preparing strategic plans and investment decisions. I am convinced that every serious meetings destination, internationally ambitious venue, and forward-thinking meetings management company should include international associations in their marketing and development strategies.

2013 top 10 countries: Some small changes

The top 10 country ranking is made up of the same countries as last year, but some countries switched places. The U.S.A., Germany and Spain remain respectively 1st, 2nd and 3rd. The gap between U.S.A. and Germany has become significantly smaller though; from a difference of 184 meetings in 2012 to 107 in 2013. France and United Kingdom have switched places: France is now 4th and United Kingdom 5th. Italy remains 6th. Japan climbs one place to number 7 and China-P.R. climbs two places to number 8, at the cost of Brazil, dropping from 7th to 9th place, and The Netherlands, dropping one place to number 10.

2013 top 10 cities: Paris new number one

Vienna, which has been the number one city in the ICCA rankings each year since 2005, has lost its 1st place to Paris, which was 2nd last year and previously shared 1st place with Vienna in 2008. Madrid, 4th in 2012 is now 2nd and Vienna 3rd. Barcelona climbs one place to 4th and Berlin moves from 3rd to 5th place. Singapore remains 6th and London fell from a shared 6th place to 7th. Istanbul climbs one place to 8th and Lisbon and Seoul, both newcomers in the top 10, share 9th place.

"A modern history of international association meetings 1963-2012"

As part of ICCA's 50 year anniversary a special 50 year edition of its international association meetings Statistics Report "A modern history of international association meetings 1963-2012" has been published in September 2013. This report shows that the number of regularly-occurring, internationally-rotating association meetings is increasing by 100 per cent every 10 years, and has been consistently doing so for the last half century, with no signs of a slowdown. The report is publicly available on www.icca50.com.

Martin Sirk CEO, ICCA

Contents

- 6 ICCA Introduction
- 10 The International Meetings Market
- Worldwide rankings: Number of meetings per country
- 18 Worldwide rankings: Number of meetings per city
- 35 Europe rankings: Number of meetings per country
- 38 Europe rankings: Number of meetings per city
- 44 Asia Pacific & Middle East rankings: Number of meetings per country
- 46 Asia Pacific & Middle East rankings: Number of meetings per city
- 50 Latin- & North America ranking: Number of meetings per country
- 51 Latin- & North America ranking: Number of meetings per city
- 54 Africa rankings: Number of meetings per country
- 55 Africa rankings: Number of meetings per city

ICCA Introduction

ICCA, the International Congress and Convention Association, was founded in 1963 at a time when the meetings industry was beginning to expand rapidly. Now, with almost 1,000 member companies and organisations in over 90 countries worldwide, it is the most global association within the meetings industry and one of the most prominent organisations in the world of international meetings. ICCA membership comprises leading companies and organisations specialising in handling, transporting and accommodating events.

ICCA's research department collects information on international association meetings. This information is available to ICCA members only, through an online database (http://www.iccaworld.com/cdps/cditem.cfm?nid=4027). ICCA also functions as a platform for ICCA Members to share their expertise and marketing channels on the corporate meetings market.

ICCA Statistics Report for non-members

This publication is produced for associations, press, students and universities, consultants, and other potential ICCA members. The full ICCA Statistics Report is a member-only benefit. We have created this abstract to give non-members access to the country and city rankings, and provide background information on ICCA, the ICCA Association Database and ICCA Membership benefits.

Associations: ICCA Association Portal

ICCA has developed the ICCA Association Portal as a unique online platform for Association Executives, providing them with a safe environment where Association Executives can get in touch with peers and get advice on how to organise efficient meetings.

The Association Portal offers:

- Contact details of other Association Executives who have organised meetings in a destination you are considering for your next meeting.
- Possibility to update your meeting information we hold in our database to ensure tailored proposals from ICCA members.

- Access to advice publications, case studies on cutting-edge international association meetings, and other resources that can assist you in all areas of event management.
- Access to top suppliers from all branches of the meetings industry world-wide at your fingertips.
- Overview of upcoming meetings industry events, with possibilities to apply to attend as a "Hosted Buyer".
- Advice on your bid document whether you already have a bid document for your event or are considering compiling one, ICCA is happy to review it and make suggestions where and if needed.

If your meeting rotates at least between 3 countries, occurs regularly and attracts a minimum of 50 participants then you can apply to join the Association Portal.

To register for the ICCA Association Portal and for more information on any of the above benefits please visit the ICCA website:

www.associations.iccaworld.com or contact Ksenija Polla, CMP at ksenija@icca.nl.

Press: how to use this report

As press you are free to use the data in this report for your articles, as long as you mention ICCA as the source and www.iccaworld.com as a reference.

Please note that we would appreciate it if you could send us a copy of the article in which ICCA is mentioned for our PR records.

Please do not hesitate to contact Mr. Mathijs Vleeming at ICCA Head Office for more information on ICCA or the ICCA Statistics: mathijs@icca.nl.

You might be interested to know that ICCA member press not only receive this sort of info earlier and automatically, but have all kinds of other benefits, and especially the opportunity to build strong long term relationships with the ICCA members who are some of the biggest buyers of advertising space and direct mail services from media companies. If you would like to know more we would be pleased to discuss your business objectives and let you know how ICCA could help once you are on the "inside".

ICCA Introduction

For more information about ICCA membership please contact Patricia Soen at ICCA Head Office: pat@icca.nl.

Students and Universities

ICCA is always interested to learn about studies performed on the international meetings market. As a student, you are free to use the data in this report for your research, as long as you mention ICCA as the source and www.iccaworld.com as a reference.

Please do send us a copy of your research regardless of whether you have used ICCA statistics or not, as ICCA is always interested in collecting all current research on the international meetings market and showcasing it during its annual Congress.

ICCA is committed to educating young professionals in the meetings industry via the ICCA Education Fund. We have therefore developed a special scholarship programme for ICCA member universities, giving the ICCA University members the opportunity to create new competitive advantages over their non-ICCA-member universities.

Each of the Scholarships includes the following benefits for the students:

- Complimentary registration to the ICCA Annual Congress - gives entry to all education and networking events.
- Full coverage of travel (economy class) and accommodation costs (university and/ or students must cover any additional expenditure).
- "Behind the scenes" briefings with ICCA Congress-organising staff, to understand how the congress runs and what ICCA aims to achieve.
- Customised briefing on how to get the best out of the Congress.
- Personalised mentoring during the Congress by industry professionals.
- Opportunity to post research papers on the ICCA Congress website.
- Place CV at Student Scholarship Corner during Congress.

- Inclusion in the Facebook group specifically designed for scholarship students, where various information like potential job offers etc. are regularly posted.
- Speaking opportunity at the ICCA Congress during one of the education sessions.

Check if your University is an ICCA member in the ICCA Membership Directory Online. If you think that ICCA would be a valuable benefit to your University please contact Patricia Soen at ICCA Head Office: pat@icca.nl.

Consultants and other potential ICCA members

All non-member organisations are free to use the data in this report, as long as you mention ICCA as the source and www.iccaworld.com as a reference.

There are three options open to gain access to the complete ICCA statistics reports:

1. Join ICCA

If your company is regularly involved in studies and consultancy with regard to the international meetings market, it will almost certainly be costeffective for you to join ICCA. The membership will enable your staff to access both the statistics reports and also to conduct tailor-made studies of our live database, as well as opening up valuable networking channels with the leaders of the international meetings industry, who are potential future clients.

Organisations belong to ICCA:

- To win more international business
- To improve their professional standards
- To enjoy excellent industry networking
- To learn from their peer group and
- To gain credibility

The next step is up to you!

If you wish to be part of this growing professional body, to improve your chances of increasing your business, or learn more about the industry you are in, then you should visit the ICCA Website: www.iccaworld.com or immediately apply for the full Member Information Pack from Head Office.

ICCA Introduction

You will be sure to find an enthusiastic welcome and an answer to any questions you may have.

Remember that being a successful ICCA member is about involvement. The greater the part you play within the association the greater your rewards. Again ICCA staff will be pleased to show you how you can raise your profile and increase your success.

For more information about ICCA membership please contact Patricia Soen at ICCA Head Office: pat@icca.nl.

2. Sub-contract work to or partner with ICCA member consultants

There are a number of specialist meetings industry consultancy companies in ICCA membership, who are frequently involved in major project research and advice. They not only have access to our data and reports, but can provide invaluable specialist knowledge on the industry and client requirements. They frequently provide services for non-specialist consultancy companies.

A listing with email contact details is shown below; however please note that many other ICCA member companies may get involved in occasional ad hoc consultancy work in addition to their core business.

ICCA Consultants and Research Companies Please find below a listing of ICCA Consultants and Research Companies per country. For the latest full contact details of ICCA members see also the ICCA Membership Directory Online.

Australia:

- GainingEdge gary@gainingedge.com
- Industry Development Network dgoncalves@globalidn.com
- School of International Business leonie.lockstone@vu.edu.au

Denmark:

 Copenhagen Business School II.tcm@cbs.dk

Germany:

- Hochschule Osnabrueck University of Applied Sciences
- h.schwaegermann@hs-osnabrueck.de
- tmf dialogmarketing GmbH j.fischer@tmf-gmbh.de
- Vevention GmbH info@vevention.com
- Worldwide Convention Specialists GdbR anette@worldwideconventions.com

Japan:

8

 Nomura Research Institute -NRIa2-okamura@nri.co.jp

United Kingdom:

- Harry Fine Associates harry@harryfine.com
- Int'l Centre for Research in Events, Tourism and Hospitality, Leeds Metropolitan University r.thomas@leedsmet.ac.uk
- Kennedy Integrated Solutions paul.kennedy@kennedyconsult.co.uk
- Moulden Marketing Ltd. gill@moulden-marketing.co.uk
- The Right Solution Ltd. info@rightsolution.co.uk
- Watterston Associates Ltd. julie@watterston.com

United States of America:

- Development Counsellors International karyl.barnes@aboutdci.com
- International Conference Research, Inc. nikiclarke@icr-research.com
- Marketing Challenges International, Inc. mcouturier@mcintl.com

ICCA Introduction

3. Work with ICCA members based in the city/country where you are conducting your research or consultancy project.

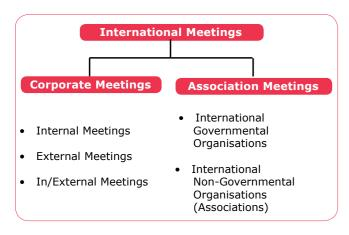
There are almost 1,000 member companies and organisations in over 90 countries worldwide, representing all the leading players in the international meetings field. It is probable that one or more are already key stakeholders in the projects you are working on. If this is the case, they will be able to provide access to the reports, on either a complimentary or paid-for basis. You can search for members in the public sections of the ICCA website, www.iccaworld.com, or we can provide advice on who to contact if you give us more information on your project, client, and partners.

The International Meetings Market

Segmentation

The international meetings market can be segmented in many different ways. It can be segmented by the size of the meetings, by the kind of people who visit the meetings, by the purpose of the meetings and by many more criteria.

However, the main criterion a supplier uses to segment the market is by the initiator of the meeting. The initiator determines what kind of meeting is organised and the kind of supplier services needed. When segmenting the international meetings market by initiator, two primary markets can be defined: the corporate market and the non-corporate market. The latter consists of international governmental organisations and international non-governmental organisations or associations.



ICCA's area of expertise is in the international association meetings market, but it also assists ICCA members to share knowledge on the other segments.

Characteristics of the association market

The association market covers a wide range of meeting types and categories: medical meetings (the largest segment); scientific; other academic; trade organisations; professional bodies; social groupings. In terms of size, budget, duration and complexity there are massive variations between and also within categories. However, some similarities can be identified:

- Almost every 'specialty' has an association which holds one or more meetings.
- Most associations have meetings that are repeated at regular intervals. These can be annual, biennial etc.
- The destinations rotate. They rarely return to the same destination within a very short time-
- The initiative to host a meeting often comes from the local counterpart, e.g. the national association. If that body is difficult to motivate to organise the meeting, the chances are high that the meeting will be scheduled elsewhere.
- Association meetings have a very long leadtime; it is not unusual to find lead times of 5 years or more.
- It is estimated that a growing minority of about 25-30% of the decision-making processes no longer include an official bidding procedure, but have a "central initiator" who selects the location and venues based on predetermined and strict criteria.

It is estimated that there are approximately 24,000 different association meetings organised on a regular basis. The ICCA Association Database has collected information on approximately 80% of them.

The International Meetings Market

International association meetings: bidding and decision-making

An essential guide for any international association wishing to improve their bidding or decision-making methodology! The aim of this publication is to assist international associations in improving their selection process and to become more conscious of the large number of variables that have to be taken into account in order to make a professional decision.

This publication is available to ICCA members via the ICCA member only section as well as to Association Executives via the ICCA Association Portal. Find out more on: http://www.iccaworld. com/cdps/cditem.cfm?nid=4089

Other sources of information on international meetings

The international meetings market is also analysed by the UIA (Union of International Associations). However, the criteria of the UIA meetings differ from the criteria ICCA uses.

UIA

For the purpose of its annual statistics, "international meetings" are defined by the UIA to include either one or both of the following criteria: • Corporate and incentive meetings.

A) Meetings organised or sponsored by International Organisations that are included in the UIA's Yearbook of International Organisations

With at least 50 participants, or number of participants unknown.

B) Meetings not organised or sponsored by "International Organisations" but nonetheless of significant international character, notably those organised by national organisations and national branches of international organisations

and

At least 40 percent of the participants are from countries other than the host country and at least 5 nationalities are represented

Lasting at least 3 days, or unknown duration

With either a concurrent exhibition or at least 300 participants

C) Meetings not organised or sponsored by "International Organisations" but nonetheless of significant international character, notably those organised by national organisations and national branches of international organisations

and

At least 40 percent of the participants are from countries other than the host country and at least 5 nationalities are represented

Lasting at least 2 days, or unknown duration and

With either a concurrent exhibition or at least 250 participants

All meetings counted under the heading 'B' are also counted under the heading 'C'. The reverse is, equally logically, not true.

Excluded from UIA figures are:

- Purely national meetings, as well as those of an exclusively religious, didactic, political, commercial or sporting nature
- Meetings with strictly limited participation

Whilst there is a considerable overlap between the events considered by ICCA and UIA for their statistics, the most important difference from a marketing point of view is that UIA's events include those which are held in a fixed location, whereas all of ICCA's events **must** rotate between at least three countries. UIA category "A" also includes intergovernmental and transnational meetings (eg. EU and UN institutions).

Please note that since early 2010, ICCA has a data collaboration with UIA: 5,000 regularly occurring meetings within the ICCA Association Database have been enhanced through access to supplementary UIA data.



We're a country of breath-taking backdrops. Where else can you find warmth and relaxation against a backdrop of cutting-edge professionalism, all nestled in breath-taking vistas? More and more global organisations are hosting conferences and corporate meetings here, finding that working hard and an easy going nature really can go hand in hand.

Welcome to the perfect place to meet.

Visit meetinireland.com and plan your conference or meeting with us.



The Association Meetings Market 2013

Worldwide rankings: Number of meetings per country

Rank	Country	#Meetings 2013
1	U.S.A.	829
2	Germany	722
3	Spain	562
4	France	527
5	United Kingdom	525
6	Italy	447
7	Japan	342
8	China-P.R.	340
9	Brazil	315
10	Netherlands	302
11	Canada	290
12	Republic of Korea	260
13	Portugal	249
14	Austria	244
15	Sweden	238
16	Australia	231
17	Argentina	223
18	Turkey	221
19	Belgium	214
20	Switzerland	205
	Switzerland Convention &	www.MySwitzerland.com/meetings
	Incentive Bureau (SCIB)	
21	Singapore	175
22	Finland	171
23	Poland	170
24	Denmark	161
25	Mexico	158
26	Czech Republic	145
27	India	142
28	Colombia	139
29	Ireland	136
	Meet in Ireland - National Tourist Board	www.meetinireland.com
	Norway	136
—	Thailand	136
32	Hungary	132
33	Chinese Taipei	132
34	South Africa	118
31	South African Tourism: Convention Bureau	www.businessevents.southafrica.net
35	Malaysia	117
36	Chile	110
37	Indonesia	106
37	Thuonesia	100

Rank	Country	#Meetings 2013
38	Greece	100
39	Hong Kong, China-P.R.	89
40	Russia	83
41	Croatia	69
42	Serbia	66
43	Peru	64
44	United Arab Emirates	62
	Uruguay	62
46	Panama	61
47	Lithuania	57
	Slovenia	57
49	Philippines	53
50	Vietnam	52
51	New Zealand	48
52	Romania	44
53	Ecuador	42
54	Israel	40
55	Estonia	38
	Kenya	38
57	Bulgaria	36
58	Latvia	35
59	Iceland	33
	Slovak Republic	33
	Slovak Tourist Board/Slovak Convention Bureau	www.slovakconvention.sk
61	Morocco	30
62	Guatemala	27
63	Malta	26
64	Costa Rica	25
65	Cyprus	23
	Luxembourg	23
	Paraguay	23
68	Puerto Rico	20
	Qatar	20
70	Dominican Republic	19
71	 	18
71	Cuba	10
71	Cuba Tunisia	18
71	1	
71	Tunisia	18
	Tunisia Venezuela Bolivia	18 18
	Tunisia Venezuela	18 18 17



THE TIME TO RISE IS NOW, JOIN US.

For destination expertise and convention planning support, contact the South Africa National Convention Bureau Tel: +27 (0) 11 895 3000, E: convention@southafrica.net, W: www.businessevents.southafrica.net

MEETINGS AFRICA 2015

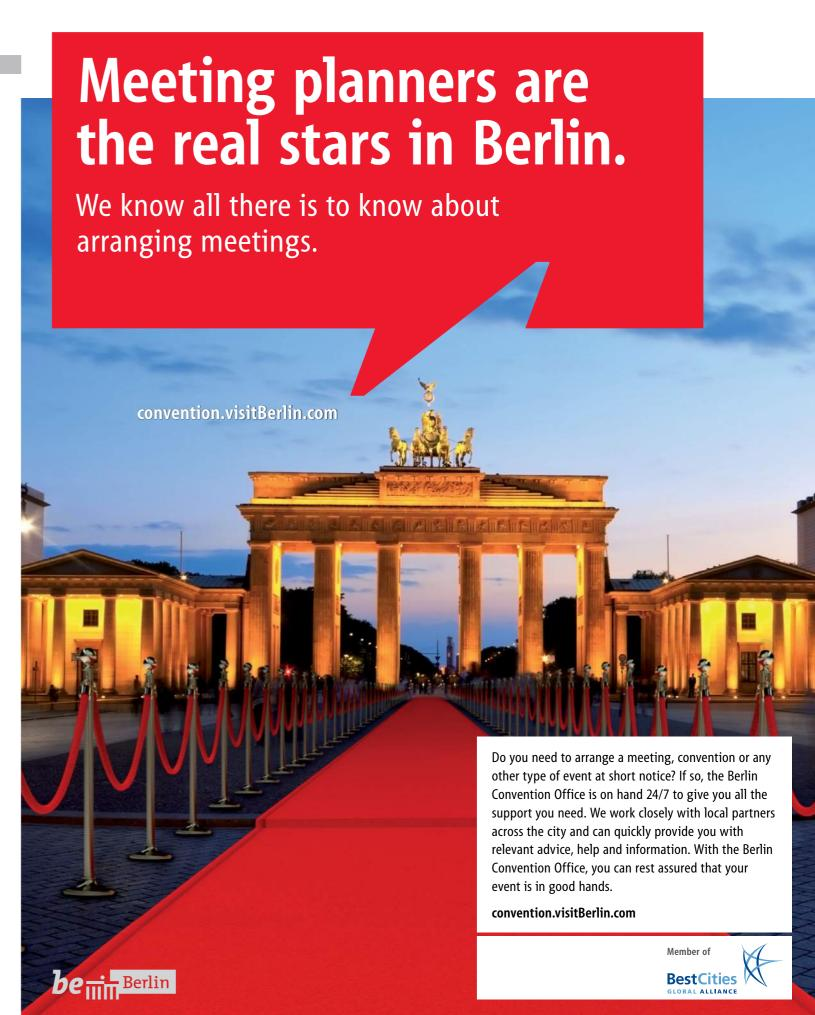
23 FEBRUARY 2015: BOND DAY 24 - 25 FEBRUARY 2015: EXHIBITION SANDTON CONVENTION CENTRE JOHANNESBURG, SOUTH AFRICA

Go to www.meetingsafrica.co.za





Rank	Country	#Meetings 2013
78	Macao, China-P.R.	16
79	Form.Yugosl.Rep.Macedonia	15
	Ukraine	15
81	Monaco	13
	Trinidad & Tobago, W.I.	13
83	Nigeria	12
	Saudi Arabia	12
	Tanzania	12
	Uganda	12
87	Bosnia-Hercegovina	11
88	Oman	10
	Senegal	10
90	El Salvador	9
	Honduras	9
	Lebanon	9
93	Ethiopia	8
	Zambia	8
95	Botswana	7
	Georgia	7
	Jamaica	7
	Montenegro	7
	Zimbabwe	7
100	Albania	6
	Iran	6
	Kazakhstan	6
	Netherlands Antilles	6
104	Cambodia	5
	Cameroon	5
	Gabon	5
	Ivory Coast	5
	Jordan	5
	Laos	5
	Mauritius	5
	Mozambique	5
	Myanmar	5
	Namibia	5
	Other	102
	Totals	11,685



Worldwide rankings: Number of meetings per city

Rank	City	#Meetings 2013
1	Paris	204
	Paris Convention Bureau	http://convention.parisinfo.com
2	Madrid	186
	Convenciones y Congresos IFEMA	www.convencionesycongresos.ifema.es
	Madrid Convention Bureau	www.esmadrid.com/mcb
3	Vienna	182
	Vienna Convention Bureau	www.vienna.convention.at
4	Barcelona	179
	Barcelona Convention Bureau	www.barcelonaconventionbureau.com
5	Berlin	178
	visitBerlin Berlin Convention Office	www.convention.visitBerlin.com
6	Singapore	175
7	London	166
	London & Partners	http://conventionbureau.london
8	Istanbul	146
	Dekon Group	www.dekongroup.com
	Istanbul Convention & Visitors Bureau -ICVB-	www.icvb.org
9	Lisbon	125
	Turismo de Lisboa Visitors & Convention Bureau	www.visitlisboa.com/en_Lisboa-Convention-Bu- reau.aspx
	Seoul	125
	Coex Convention & Exhibition Center	www.coex.co.kr/eng
11	Prague	121
	C-IN	www.c-in.eu
	Prague Convention Bureau	www.pragueconvention.cz
12	Amsterdam	120
	Beurs van Berlage Conference Centre Amsterdam	www.beursvanberlage.nl
13	Dublin	114
	Dublin Convention Bureau	www.dublinconventionbureau.com
14	Buenos Aires	113
15	Brussels	111
16	Copenhagen	109
17	Budapest	106
18	Beijing	105
<u> </u>	-, ,	



ISTANBUL











The best place to connect



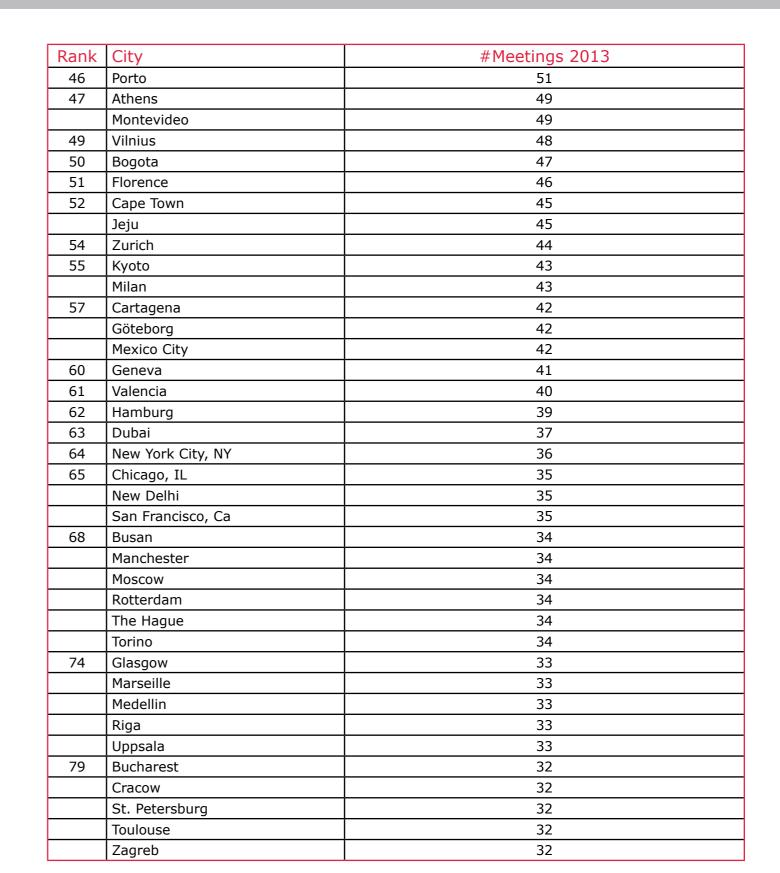
Worldwide rankings: Number of meetings per city

Rank	City	#Meetings 2013
20	Bangkok	93
	Stockholm	93
	Stockholm Visitors Board/ Stockholm Convention Bureau	www.visitstockholm.com/meetingplanner
	Sydney, NSW	93
23	Hong Kong	89
24	Helsinki	85
	Messukeskus Helsinki	www.messukeskus.com
25	Munich	82
26	Rio de Janeiro	79
	Tokyo	79
28	Taipei	78
29	Shanghai	72
	Shanghai Municipal Tourism Administration	www.meet-in-shanghai.net
30	Montreal, QC	71
	Montreal Convention Centre	http://www.congresmtl.com
31	Sao Paulo	70
32	Toronto, ON	69
	Tourism Toronto	www.seetorontonow.com
33	Kuala Lumpur	68
34	Warsaw	65
35	Oslo	62
36	Panama City	60
37	Santiago de Chile	58
38	Vancouver, BC	57
39	Boston, MA	56
	Massachusetts Conv. Center Authority / Boston Convention & Exhibition Center	www.SignatureBoston.com
40	Bali	55
	Edinburgh	55
42	Lima	54
43	Washington, DC	53
44	Belgrade	52
	Melbourne, VIC	52



The Coex center, offers everything an event planner or international visitor could possibly need, right in the heart of Seoul.

Worldwide rankings: Number of meetings per city



WE ARE READY.






HOME TO NORTH AMERICA'S

LARGEST COMBINED

LIFE SCIENCES SECTOR



TORONTO

pays attention to detail, and we have the tools and resources that you need for success. From meeting spaces that range in size to fit every need to ensuring we have everything on hand to get you through your day smoothly, we're a city of solutions. We've hosted some of the biggest names in meetings in 2013 and have proved we are a versatile and innovative city capable of handling anything thrown our way.

ARE YOU READY?





FOR MORE REASONS YOU SHOULD MEET IN TORONTO, CONTACT ALICE AU, DIRECTOR OF SALES, INTERNATIONAL ASSOCIATIONS +1 416-203-3819 / AAU@TORCVB.COM SEETORONTONOW.COM/MEETINGPLANNERS

#Meetings 2013 Rank City 84 Gent 31 www.gentcongres.be **Gent Convention Bureau** 31 Ljubljana 31 Lyon 31 Reykjavik Meet in Reykjavik/Reykjavik www.MeetinReykjavik.is **Convention Bureau** 29 Cancun, Qr. Manila 28 27 Hanoi 27 Miami, FL Quito 27 Tallinn 27 Jakarta 26 26 Nice 26 Sofia Brisbane, QLD 25 Durban 25 24 Aarhus 24 Bordeaux 24 Bratislava 24 Nairobi 23 Abu Dhabi 23 Antalya 23 Leuven 22 Bergen 22 Dresden 22 Izmir 22 Leipzig **Leipzig Tourismus und** www.do-it-at-leipzig.com **Marketing GmbH** Lille 22 22 Luxembourg 21 112 Espoo Frankfurt am Main 21 21 Lund 21 Maastricht 21 Venice

24

Worldwide rankings: Number of meetings per city

Rank	City	#Meetings 2013
117	Berne	20
	Bologna	20
	Cologne	20
	Doha	20
	Dubrovnik	20
	Estoril	20
	Lausanne	20
	Osaka	20
	Seattle, Wa	20
126	Antwerp	19
	Auckland	19
	Bangalore	19
	Basel	19
	Cordoba	19
	Mumbai	19
	Nantes	19
	La Cite Nantes Events Center	www.lacite-nantes.com
	New Orleans, LA	19
	Oxford	19
	San Jose	19
136	Asuncion	18
	Birmingham	18
	Johannesburg	18
	Kobe	18
	Kobe Convention & Visitors Association -KCVA-	http://kobe-cc.jp/english/
	Kuching	18
	Las Vegas, NV	18
	Marrakech	18
	Montpellier	18
	Orlando, Fl	18
	Philadelphia, Pa	18
	Sevilla	18
	Turku	18
148	Accra	17
	Gdansk	17
	Hangzhou	17
	Hyderabad	17
	117 4 61 4 5 4 4	
	Nanjing	17
		17 17
	Nanjing	

Worldwide rankings: Number of meetings per city

Rank	City	#Meetings 2013
156	Antigua	16
	Macao	16
	Tampere	16
159	Aachen	15
	Atlanta, GA	15
	Foz Do Iguacu	15
	Grenoble	15
	Havana	15
	Honolulu, HI	15
	Jerusalem	15
	Kaohsiung	15
	Liverpool	15
	Nagoya	15
	Utrecht	15
170	Bilbao	14
	Bonn	14
	Colombo	14
	Daejeon	14
	Duesseldorf	14
	Florianopolis,Sc	14
	Heidelberg	14
	Mendoza	14
	Phuket	14
	Porto Alegre,Rs	14
	San Juan	14
	Tel Aviv	14
182	Baltimore, MD	13
	Cambridge	13
	Leiden	13
	Malmö	13
	Monte Carlo	13
	Ottawa, ON	13
	Perth, WA	13
	Potsdam	13
	Sapporo	13
	Valparaiso	13
	Wroclaw	13





KÖLNDÜSSELDORF – For custoMICEd conventions on the Rhine. Perfect access thanks to two international airports and an outstanding meeting infrastructure combined with a cheerful Rhineland welcome – that's what makes KÖLNDÜSSELDORF such a special venue for your event. We'll be happy to assist you with your wishes and ideas.



www.meetropolis.de We custoMICE your meeting.

#Meetings 2013 Rank City 193 Ankara 12 12 Cebu City Fukuoka 12 12 Guayaquil Ho Chi Minh City 12 12 Karlsruhe 12 Kiev 12 Malaga 12 Nara Pisa 12 Puebla 12 12 Québec City, QC Vina del Mar 12 11 Aalborg 11 Belo Horizonte 11 Cairns, QLD Calgary, AB 11 11 Chengdu 11 Darmstadt Denver, CO 11 11 Granada 11 Guangzhou 11 Punta Cana 11 San Sebastian Tromso 11 11 Wuhan 219 Belfast 10 Berkeley, CA 10 10 Brighton, Sussex 10 Brugge 10 Chiang Mai Dakar 10 10 Enschede Freiburg (Im Breisgau) 10 10 Graz 10 Guatemala City 10 La Plata 10 Los Angeles, CA 10 Lucerne 10 Madison, Wi

28

Worldwide rankings: Number of meetings per city

Rank	City	#Meetings 2013
219*	Mombasa	10
	Muscat	10
	Port of Spain	10
	Poznan	10
	Pretoria	10
	Salzburg	10
	St. Julians	10
	Thessaloniki	10
	Xi'an (Sian)	10
242	Arusha	9
	Bochum	9
	Brasilia, DF	9
	Bristol	9
	Brno	9
	Cairo	9
	Canberra, ACT	9
	Coimbra	9
	Genova	9
	Gwangju	9
	Limassol	9
	Mainz	9
	NewcastleGateshead	9
	Okinawa	9
	Punta del Este	9
	Rhodes	9
	San Antonio, Tx	9
	Stellenbosch	9
	Strasbourg	9
	Tartu	9
	Tunis	9
	Valletta	9
	Victoria, BC	9
265	Abuja	8
	Addis Ababa	8
	Adelaide, SA	8
	Bari	8
	Bremen	8
	Cardiff	8
	Dallas, Tx	8
	Fortaleza,Ce	8

^{*} shared ranking continued from previous page

Rank City #Meetings 2013 Gold Coast, Qld. 8 Guadalajara 8 Hannover 8 8 Houston, TX Innsbruck 8 8 Kosice Magdeburg 8 8 Nottingham 8 Nuremberg Ohrid 8 Padova 8 Pattaya 8 8 Portland, Or 8 Regensburg 8 Riyadh 8 San Salvador Santo Domingo 8 Sarajevo 8 Trieste 8 8 Tsukuba 8 Yogyakarta 7 Budva 7 Casablanca Chennai 7 Chiba 7 Cork 7 7 Da Nang Daegu 7 7 Davos Delft 7 7 Eindhoven 7 Essen Gaborone 7 7 Guanajuato Hiroshima 7 7 Kaunas 7 Kita-Kyushu 7 Naples 7 Nashville, Tn 7 Natal, Rn

Worldwide rankings: Number of meetings per city

Rank	City	#Meetings 2013
294*	Niigata	7
	Novi Sad	7
	Palermo	7
	Salt Lake City, Ut	7
	Salvador (Bahia)	7
	Sharm el Sheikh	7
	Sheffield	7
	Shenzhen	7
	Skopje	7
	Southampton	7
	St. Andrews	7
	Suzhou	7
	Taichung	7
	Vilamoura	7
	Würzburg	7
328	Arequipa	6
	Austin, TX	6
	Bahia Blanca	6
	Bandung	6
	Bariloche	6
	Beirut	6
	Bled	6
	Braunschweig	6
	Cannes	6
	Caracas	6
	Concepcion	6
	Debrecen	6
	Dunedin	6
	Freiberg	6
	Goettingen	6
	Halifax, NS	6
	Hsinchu	6
	Isla de Margarita	6
	Jyvaskyla	6
	Kampala	6
	La Paz	6
	Maribor	6
	Merida	6
	Messina	6
	Minneapolis, MN	6

^{*} shared ranking continued from previous page

^{*} shared ranking continued from previous page

Rank City #Meetings 2013 328* Munster 6 Nicosia 6 Nijmegen 6 6 Noordwijk **Noordwijk Marketing** www.noordwijk.info/en/conventions Portoroz 6 6 Rotorua Salta 6 San Jose, Ca 6 Santa Cruz 6 6 Santiago de Compostela Sorrento 6 Split 6 Tbilisi 6 6 Tianjin 6 Torun Verona 6 York 6 Zaragoza 6 5 A Coruña 5 Aix-En-Provence 5 Anchorage, AK Aveiro 5 Avignon 5 Banff, AB 5 Cagliari 5 Campana 5 5 Chandigarh Chania (Crete) 5 Cluj-Napoca 5 Corrientes 5 Crete 5 5 Edmonton, AB 5 Erlangen Funchal, Madeira 5 5 Galway Goa

32

Worldwide rankings: Number of meetings per city

Rank	City	#Meetings 2013
371*	Groningen	5
	Guaruja, SP	5
	Hammamet	5
	Hefei Anhui	5
	Incheon	5
	Joao Pessoa, Pb	5
	Kiel	5
	Klagenfurt	5
	Kolkata	5
	Kota Kinabalu, Sabah	5
	Les Diablerets	5
	Libreville	5
	Liege	5
	Lugano,Ti	5
	Makati City	5
	Maputo	5
	Niagara Falls, ON	5
	Norwich	5
	Oaxaca	5
	Oulu	5
	Palma de Mallorca	5
	Paphos	5
	Pecs	5
	Pilar	5
	Pittsburgh, Pa	5
	Playa del Carmen	5
	Puerto Varas	5
	Queenstown	5
	Recife, Pe	5
	Rosario	5
	San Luis Potosi	5
	Santa Fe	5
	Santander	5
	Sendai	5
	Siena	5
	St. Louis, Mo	5
	Stuttgart	5

^{*} shared ranking continued from previous page

^{*} shared ranking continued from previous page

Rank	City	#Meetings 2013
371*	Tainan	5
	Teheran	5
	Tirana	5
	Valladolid	5
	Waikoloa, Hi	5
	Windhoek	5
	Yeosu	5
	Other	1.952
	Totals**	11,718

34

Europe rankings: Number of meetings per country

Rank Country #Meetings 2013 1 Germany 722 2 Spain 562 3 France 527 4 United Kingdom 525 5 Italy 447 6 Netherlands 302 7 Portugal 249 8 Austria 244 9 Sweden 238 10 Turkey 221 11 Belgium 214 12 Switzerland 205 13 Finland 171 14 Poland 170 15 Denmark 161 16 Czech Republic 145 17 Ireland 136 Meet in Ireland - National Tourist Board www.meetinireland.com Norway 136 19 Hungary 132 20 Greece 100 21 Russia 83 22 Croatia <	
2 Spain 562 3 France 527 4 United Kingdom 525 5 Italy 447 6 Netherlands 302 7 Portugal 249 8 Austria 244 9 Sweden 238 10 Turkey 221 11 Belgium 214 12 Switzerland 205 13 Finland 171 14 Poland 170 15 Denmark 161 16 Czech Republic 145 17 Ireland 136 Meet in Ireland - National Tourist Board www.meetinireland.com Norway 136 19 Hungary 132 20 Greece 100 21 Russia 83 22 Croatia 69 23 Serbia 66 24 Lithuania 57 Slovenia 57 26 Romania 4	
3	
4 United Kingdom 525 5 Italy 447 6 Netherlands 302 7 Portugal 249 8 Austria 244 9 Sweden 238 10 Turkey 221 11 Belgium 214 12 Switzerland 205 13 Finland 171 14 Poland 170 15 Denmark 161 16 Czech Republic 145 17 Ireland 136 Meet in Ireland - National Tourist Board www.meetinireland.com Norway 136 19 Hungary 132 20 Greece 100 21 Russia 83 22 Croatia 69 23 Serbia 66 24 Lithuania 57 Slovenia 57 26 Romania 44 27 Estonia 36 29 Latvia <td< td=""><td></td></td<>	
5 Italy 447 6 Netherlands 302 7 Portugal 249 8 Austria 244 9 Sweden 238 10 Turkey 221 11 Belgium 214 12 Switzerland 205 13 Finland 171 14 Poland 170 15 Denmark 161 16 Czech Republic 145 17 Ireland 136 Meet in Ireland - National Tourist Board www.meetinireland.com Norway 136 19 Hungary 132 20 Greece 100 21 Russia 83 22 Croatia 69 23 Serbia 66 24 Lithuania 57 Slovenia 57 26 Romania 44 27 Estonia 36	
6 Netherlands 302 7 Portugal 249 8 Austria 244 9 Sweden 238 10 Turkey 221 11 Belgium 214 12 Switzerland 205 13 Finland 171 14 Poland 170 15 Denmark 161 16 Czech Republic 145 17 Ireland 136 Meet in Ireland - National Tourist Board www.meetinireland.com Norway 136 19 Hungary 132 20 Greece 100 21 Russia 83 22 Croatia 69 23 Serbia 66 24 Lithuania 57 Slovenia 57 26 Romania 44 27 Estonia 38 28 Bulgaria 36 29 Latvia 35	
7 Portugal 249 8 Austria 244 9 Sweden 238 10 Turkey 221 11 Belgium 214 12 Switzerland 205 13 Finland 171 14 Poland 170 15 Denmark 161 16 Czech Republic 145 17 Ireland 136 Meet in Ireland - National Tourist Board Norway 136 19 Hungary 132 20 Greece 100 21 Russia 83 22 Croatia 69 23 Serbia 66 24 Lithuania 57 Slovenia 57 26 Romania 44 27 Estonia 38 28 Bulgaria 36 29 Latvia 35	
8 Austria 244 9 Sweden 238 10 Turkey 221 11 Belgium 214 12 Switzerland 205 13 Finland 171 14 Poland 170 15 Denmark 161 16 Czech Republic 145 17 Ireland 136 Meet in Ireland - National Tourist Board Norway 136 19 Hungary 132 20 Greece 100 21 Russia 83 22 Croatia 69 23 Serbia 66 24 Lithuania 57 Slovenia 57 26 Romania 44 27 Estonia 38 28 Bulgaria 36 29 Latvia 35	
9 Sweden 238 10 Turkey 221 11 Belgium 214 12 Switzerland 205 13 Finland 171 14 Poland 170 15 Denmark 161 16 Czech Republic 145 17 Ireland 136 Meet in Ireland - National Tourist Board www.meetinireland.com Norway 136 19 Hungary 132 20 Greece 100 21 Russia 83 22 Croatia 69 23 Serbia 66 24 Lithuania 57 Slovenia 57 26 Romania 44 27 Estonia 38 28 Bulgaria 36 29 Latvia 35	
10 Turkey 221 11 Belgium 214 12 Switzerland 205 13 Finland 171 14 Poland 170 15 Denmark 161 16 Czech Republic 145 17 Ireland 136 Meet in Ireland - National Tourist Board Norway 136 19 Hungary 132 20 Greece 100 21 Russia 83 22 Croatia 69 23 Serbia 66 24 Lithuania 57 Slovenia 57 26 Romania 44 27 Estonia 38 28 Bulgaria 36 29 Latvia 35	
11 Belgium 214 12 Switzerland 205 13 Finland 171 14 Poland 170 15 Denmark 161 16 Czech Republic 145 17 Ireland 136 Weet in Ireland - National Tourist Board Norway 136 19 Hungary 132 20 Greece 100 21 Russia 83 22 Croatia 69 23 Serbia 66 24 Lithuania 57 Slovenia 57 26 Romania 44 27 Estonia 38 28 Bulgaria 36 29 Latvia 35	
12 Switzerland 205 13 Finland 171 14 Poland 170 15 Denmark 161 16 Czech Republic 145 17 Ireland 136 Weet in Ireland - National Tourist Board Norway 136 19 Hungary 132 20 Greece 100 21 Russia 83 22 Croatia 69 23 Serbia 66 24 Lithuania 57 Slovenia 57 26 Romania 44 27 Estonia 38 28 Bulgaria 36 29 Latvia 35	
13 Finland 171 14 Poland 170 15 Denmark 161 16 Czech Republic 145 17 Ireland 136 Meet in Ireland - National Tourist Board Norway 136 19 Hungary 132 20 Greece 100 21 Russia 83 22 Croatia 69 23 Serbia 66 24 Lithuania 57 Slovenia 57 26 Romania 44 27 Estonia 38 28 Bulgaria 36 29 Latvia 35	
14 Poland 170 15 Denmark 161 16 Czech Republic 145 17 Ireland 136 Meet in Ireland - National Tourist Board Norway 136 19 Hungary 132 20 Greece 100 21 Russia 83 22 Croatia 69 23 Serbia 66 24 Lithuania 57 Slovenia 57 26 Romania 44 27 Estonia 38 28 Bulgaria 36 29 Latvia 35	
15 Denmark 161 16 Czech Republic 145 17 Ireland 136 Meet in Ireland - National Tourist Board Norway 136 19 Hungary 132 20 Greece 100 21 Russia 83 22 Croatia 69 23 Serbia 66 24 Lithuania 57 Slovenia 57 26 Romania 44 27 Estonia 38 28 Bulgaria 36 29 Latvia 35	
16 Czech Republic 145 17 Ireland 136 Meet in Ireland - National Tourist Board Norway 136 19 Hungary 132 20 Greece 100 21 Russia 83 22 Croatia 69 23 Serbia 66 24 Lithuania 57 Slovenia 57 26 Romania 44 27 Estonia 38 28 Bulgaria 36 29 Latvia 35	
17 Ireland 136 Meet in Ireland - National Tourist Board Norway 136 19 Hungary 132 20 Greece 100 21 Russia 83 22 Croatia 69 23 Serbia 66 24 Lithuania 57 Slovenia 57 26 Romania 44 27 Estonia 38 28 Bulgaria 36 29 Latvia 35	
Meet in Ireland - National Tourist Board www.meetinireland.com Norway 136 19 Hungary 132 20 Greece 100 21 Russia 83 22 Croatia 69 23 Serbia 66 24 Lithuania 57 Slovenia 57 26 Romania 44 27 Estonia 38 28 Bulgaria 36 29 Latvia 35	
Tourist Board Norway 136 19 Hungary 132 20 Greece 100 21 Russia 83 22 Croatia 69 23 Serbia 66 24 Lithuania 57 Slovenia 57 26 Romania 44 27 Estonia 38 28 Bulgaria 36 29 Latvia 35	
Norway 136 19 Hungary 132 20 Greece 100 21 Russia 83 22 Croatia 69 23 Serbia 66 24 Lithuania 57 Slovenia 57 26 Romania 44 27 Estonia 38 28 Bulgaria 36 29 Latvia 35	
19 Hungary 132 20 Greece 100 21 Russia 83 22 Croatia 69 23 Serbia 66 24 Lithuania 57 Slovenia 57 26 Romania 44 27 Estonia 38 28 Bulgaria 36 29 Latvia 35	
20 Greece 100 21 Russia 83 22 Croatia 69 23 Serbia 66 24 Lithuania 57 Slovenia 57 26 Romania 44 27 Estonia 38 28 Bulgaria 36 29 Latvia 35	
22 Croatia 69 23 Serbia 66 24 Lithuania 57 Slovenia 57 26 Romania 44 27 Estonia 38 28 Bulgaria 36 29 Latvia 35	
23 Serbia 66 24 Lithuania 57 Slovenia 57 26 Romania 44 27 Estonia 38 28 Bulgaria 36 29 Latvia 35	
24 Lithuania 57 Slovenia 57 26 Romania 44 27 Estonia 38 28 Bulgaria 36 29 Latvia 35	
Slovenia 57 26 Romania 44 27 Estonia 38 28 Bulgaria 36 29 Latvia 35	
26 Romania 44 27 Estonia 38 28 Bulgaria 36 29 Latvia 35	
27 Estonia 38 28 Bulgaria 36 29 Latvia 35	
28 Bulgaria 36 29 Latvia 35	
29 Latvia 35	
30 Iceland 33	
Slovak Republic 33	
32 Malta 26	
33 Cyprus 23	
Luxembourg 23	
35 Form.Yugosl.Rep.Macedonia 15	
Ukraine 15	

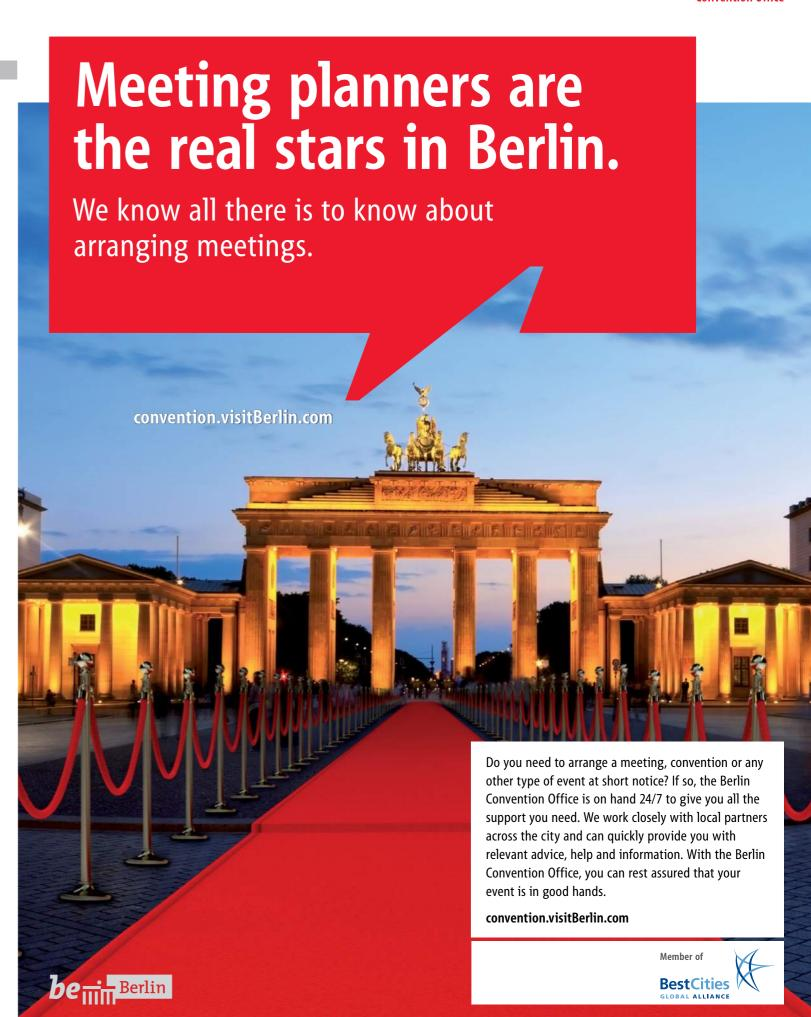
^{*} shared ranking continued from previous page

^{**} Please note that the total of the city ranking is higher then the total of the country ranking, because events sometimes take place in more than one city.

Visit Berlin Convention Office

Europe rankings: Number of meetings per country

Rank	Country	#Meetings 2013
37	Monaco	13
38	Bosnia-Hercegovina	11
39	Georgia	7
	Montenegro	7
41	Albania	6
42	Moldova-Rep.	3
43	Belarus	2
	Faroe Islands	2
45	Gibraltar	1
	Greenland	1
	Totals	6,313



Europe rankings: Number of meetings per city

Rank City #Meetings 2013 1 Paris 204 Paris Convention Bureau http://convention.parisinfo.com 2 Madrid 186 Madrid Convention Bureau www.esmadrid.com/mcb 3 Vienna 182 4 Barcelona 179 5 Berlin 178 visitBerlin www.convention.visitBerlin.com Berlin Convention Office 166 7 Istanbul 146 8 Lisbon 125 9 Prague 121 C-IN www.c-in.eu	
2 Madrid 186 Madrid Convention Bureau www.esmadrid.com/mcb 3 Vienna 182 4 Barcelona 179 5 Berlin 178 visitBerlin berlin Convention Office www.convention.visitBerlin.com 6 London 166 7 Istanbul 146 8 Lisbon 125 9 Prague 121 C-IN www.c-in.eu	
Madrid Convention Bureauwww.esmadrid.com/mcb3Vienna1824Barcelona1795Berlin178visitBerlin Berlin Convention Officewww.convention.visitBerlin.com6London1667Istanbul1468Lisbon1259Prague121C-INwww.c-in.eu	
3 Vienna 182 4 Barcelona 179 5 Berlin 178 visitBerlin www.convention.visitBerlin.com 6 London 166 7 Istanbul 146 8 Lisbon 125 9 Prague 121 C-IN www.c-in.eu	
4 Barcelona 179 5 Berlin 178 visitBerlin www.convention.visitBerlin.com Berlin Convention Office 166 7 Istanbul 146 8 Lisbon 125 9 Prague 121 C-IN www.c-in.eu	
5 Berlin 178 visitBerlin Berlin Convention Office www.convention.visitBerlin.com 6 London 166 7 Istanbul 146 8 Lisbon 125 9 Prague 121 C-IN www.c-in.eu	
visitBerlin Berlin Convention Office www.convention.visitBerlin.com 6 London 166 7 Istanbul 146 8 Lisbon 125 9 Prague 121 C-IN www.c-in.eu	
Berlin Convention Office 6 London 166 7 Istanbul 146 8 Lisbon 125 9 Prague 121 C-IN www.c-in.eu	
6 London 166 7 Istanbul 146 8 Lisbon 125 9 Prague 121 C-IN www.c-in.eu	
7 Istanbul 146 8 Lisbon 125 9 Prague 121 C-IN www.c-in.eu	
8 Lisbon 125 9 Prague 121 C-IN www.c-in.eu	
9 Prague 121 C-IN www.c-in.eu	
C-IN www.c-in.eu	
1 10 1 1 1 1 2 2 2 2 2 2 2 2 2 2 2 2 2 2	
10 Amsterdam 120	
11 Dublin 114	
Dublin Convention Bureau www.dublinconventionbureau.com	
12 Brussels 111	
13 Copenhagen 109	
14 Budapest 106	
15 Rome 99	
16 Stockholm 93	
Stockholm Visitors Board/ www.visitstockholm.com/meetingplar Stockholm Convention Bureau	nner
17 Helsinki 85	
18 Munich 82	
19 Warsaw 65	
20 Oslo 62	
21 Edinburgh 55	
22 Belgrade 52	
23 Porto 51	
24 Athens 49	
25 Vilnius 48	
26 Florence 46	
27 Zurich 44	
28 Milan 43	
29 Göteborg 42	
30 Geneva 41	
31 Valencia 40	
32 Hamburg 39	

38

Europe rankings: Number of meetings per city

	1	
Rank	City	#Meetings 2013
33	Manchester	34
	Moscow	34
	Rotterdam	34
	The Hague	34
	Torino	34
38	Glasgow	33
	Marseille	33
	Riga	33
	Uppsala	33
42	Bucharest	32
	Cracow	32
	St. Petersburg	32
	Toulouse	32
	Zagreb	32
47	Gent	31
	Ljubljana	31
	Lyon	31
	Reykjavik	31
	Meet in Reykjavik/Reykjavik Convention Bureau	www.MeetinReykjavik.is
51	Tallinn	27
52	Nice	26
	Sofia	26
54	Aarhus	24
	Bordeaux	24
	Doracaax	2 1
	Bratislava	24
57		
57	Bratislava	24
57 59	Bratislava Antalya	24 23
	Bratislava Antalya Leuven	24 23 23
	Bratislava Antalya Leuven Bergen	24 23 23 22
	Bratislava Antalya Leuven Bergen Dresden	24 23 23 22 22
	Bratislava Antalya Leuven Bergen Dresden Izmir	24 23 23 22 22 22
	Bratislava Antalya Leuven Bergen Dresden Izmir Leipzig Leipzig Tourismus und	24 23 23 22 22 22 22
	Bratislava Antalya Leuven Bergen Dresden Izmir Leipzig Leipzig Tourismus und Marketing GmbH Lille	24 23 23 22 22 22 22 22 www.do-it-at-leipzig.com
	Bratislava Antalya Leuven Bergen Dresden Izmir Leipzig Leipzig Tourismus und Marketing GmbH	24 23 23 22 22 22 22 www.do-it-at-leipzig.com
59	Bratislava Antalya Leuven Bergen Dresden Izmir Leipzig Leipzig Tourismus und Marketing GmbH Lille Luxembourg	24 23 23 22 22 22 22 www.do-it-at-leipzig.com 22 22
59	Bratislava Antalya Leuven Bergen Dresden Izmir Leipzig Leipzig Tourismus und Marketing GmbH Lille Luxembourg Espoo	24 23 23 22 22 22 www.do-it-at-leipzig.com 22 22 21
59	Bratislava Antalya Leuven Bergen Dresden Izmir Leipzig Leipzig Tourismus und Marketing GmbH Lille Luxembourg Espoo Frankfurt am Main	24 23 23 22 22 22 22 www.do-it-at-leipzig.com 22 22 21 21

Europe rankings: Number of meetings per city

#Meetings 2013 City Rank 70 Berne 20 20 Bologna Cologne 20 20 Dubrovnik Estoril 20 Lausanne 20 19 Antwerp 76 19 Basel 19 Nantes Oxford 19 Birmingham 18 Montpellier 18 Sevilla 18 18 Turku 17 Gdansk 17 Trondheim Tampere 16 Aachen 15 15 Grenoble 15 Liverpool 15 Utrecht Bilbao 14 Bonn 14 14 Duesseldorf 14 Heidelberg Cambridge 13 13 Leiden 13 Malmö Monte Carlo 13 13 Potsdam 13 Wroclaw 12 101 Ankara 12 Karlsruhe 12 Kiev 12 Malaga Pisa 12 Aalborg 11 106 11 Darmstadt 11 Granada San Sebastian 11

Europe rankings: Number of meetings per city

Rank	City	#Meetings 2013
106*	Tromso	11
111	Belfast	10
	Brighton, Sussex	10
	Brugge	10
	Enschede	10
	Freiburg (Im Breisgau)	10
	Graz	10
	Lucerne	10
	Poznan	10
	Salzburg	10
	St. Julians	10
	Thessaloniki	10
122	Bochum	9
	Bristol	9
	Brno	9
	Coimbra	9
	Genova	9
	Limassol	9
	Mainz	9
	NewcastleGateshead	9
	Rhodes	9
	Strasbourg	9
	Tartu	9
	Valletta	9
134	Bari	8
	Bremen	8
	Cardiff	8
	Hannover	8
	Innsbruck	8
	Kosice	8
	Magdeburg	8
	Nottingham	8
	Nuremberg	8
	Ohrid	8
	Padova	8
	Regensburg	8
	Sarajevo	8
	Trieste	8
	· -	7

^{*} shared ranking continued from previous page

Europe rankings: Number of meetings per city

Rank	City	#Meetings 2013
148*	Cork	7
	Davos	7
	Delft	7
	Eindhoven	7
	Essen	7
	Kaunas	7
	Naples	7
	Novi Sad	7
	Palermo	7
	Sheffield	7
	Skopje	7
	Southampton	7
	St. Andrews	7
	Vilamoura	7
	Würzburg	7
164	Bled	6
	Braunschweig	6
	Cannes	6
	Debrecen	6
	Freiberg	6
	Goettingen	6
	Jyvaskyla	6
	Maribor	6
	Messina	6
	Munster	6
	Nicosia	6
	Nijmegen	6
	Noordwijk	6
	Portoroz	6
	Santiago de Compostela	6
	Sorrento	6
	Split	6
	Tbilisi	6
	Torun	6
	Verona	6
	York	6
	Zaragoza	6
186	A Coruña	5
	Aix-En-Provence	5

42

Europe rankings: Number of meetings per city

Rank	City	#Meetings 2013
186*	Aveiro	5
	Avignon	5
	Cagliari	5
	Chania (Crete)	5
	Cluj-Napoca	5
	Crete	5
	Erlangen	5
	Funchal, Madeira	5
	Galway	5
	Groningen	5
	Kiel	5
	Klagenfurt	5
	Les Diablerets	5
	Liege	5
	Lugano,Ti	5
	Norwich	5
	Oulu	5
	Palma de Mallorca	5
	Paphos	5
	Pecs	5
	Santander	5
	Siena	5
	Stuttgart	5
	Tirana	5
	Valladolid	5
	Other	894
	Totals**	6,333

^{*} shared ranking continued from previous page

^{**} Please note that the total of the city ranking is higher then the total of the country ranking, because events sometimes take place in more than one city.

^{*} shared ranking continued from previous page

Asia Pacific & Middle East rankings: Number of meetings per country


Asia Pacific & Middle East rankings: Number of meetings per country

Rank	Country	#Meetings 2013
1	Japan	342
2	China-P.R.	340
3	Republic of Korea	260
4	Australia	231
5	Singapore	175
6	India	142
7	Thailand	136
8	Chinese Taipei	122
9	Malaysia	117
10	Indonesia	106
11	Hong Kong, China-P.R.	89
12	United Arab Emirates	62
13	Philippines	53
14	Vietnam	52
15	New Zealand	48
16	Israel	40
17	Qatar	20
18	Sri Lanka	17
19	Macao, China-P.R.	16
20	Saudi Arabia	12
21	Oman	10
22	Lebanon	9
23	Iran	6
	Kazakhstan	6
25	Cambodia	5
	Jordan	5
	Laos	5
	Myanmar	5
29	Mongolia	4
	Pakistan	4
31	Bahrain	3
	Bangladesh	3
	Nepal	3

Rank	Country	#Meetings 2013
34	Armenia	2
	Azerbaijan	2
	Fiji	2
	Reunion	2
38	Brunei Darussalam	1
	Cook Islands	1
	Micronesia, Fed.States of	1
	Palau	1
	Samoa	1
	Solomon Islands	1
	Vanuatu	1
	Totals	2,463

Asia Pacific & Middle East rankings: Number of meetings per city

Rank	City	#Meetings 2013
1	Singapore	175
2	Seoul	125
3	Beijing	105
4	Bangkok	93
	Sydney, NSW	93
6	Hong Kong	89
7	Tokyo	79
8	Taipei	78
9	Shanghai	72
10	Kuala Lumpur	68
11	Bali	55
12	Melbourne, VIC	52
13	Jeju	45
14	Kyoto	43
15	Dubai	37
16	New Delhi	35
17	Busan	34
18	Manila	28
19	Hanoi	27
20	Jakarta	26
21	Brisbane, QLD	25
22	Abu Dhabi	23
23	Doha	20
	Qatar National Convention	www.qatarconvention.com
	Centre	20
25	Osaka	20
25	Auckland	19
	Bangalore	19
20	Mumbai Kobe	19
28		18
	Kobe Convention & Visitors Association -KCVA-	http://kobe-cc.jp/english/
	Kuching	18
30	Hangzhou	17
	Hyderabad	17
	Nanjing	17
	Yokohama	17
34	Масао	16



Asia Pacific & Middle East rankings: Number of meetings per city

#Meetings 2013 City Rank 35 15 Jerusalem 15 Kaohsiung 15 Nagoya Colombo 14 14 Daejeon Phuket 14 14 Tel Aviv 13 Perth, WA Sapporo 13 Cebu City 12 12 Fukuoka 12 Ho Chi Minh City 12 Nara Cairns, QLD 11 11 Chengdu Guangzhou 11 Wuhan 11 Chiang Mai 10 10 Muscat 10 Xi'an (Sian) Canberra, ACT 9 Gwangju 9 9 Okinawa Adelaide, SA 8 Gold Coast, Qld. 8 Pattaya 8 Riyadh 8 8 Tsukuba 8 Yogyakarta Chennai 7 Chiba 7 7 Da Nang Daegu 7 Hiroshima 7 7 Kita-Kyushu 7 Niigata Shenzhen 7 7 Suzhou Taichung 7

48

Asia Pacific & Middle East rankings: Number of meetings per city

Rank	City	#Meetings 2013
74	Bandung	6
	Beirut	6
	Dunedin	6
	Hsinchu	6
	Rotorua	6
	Tianjin	6
80	Chandigarh	5
	Goa	5
	Hefei Anhui	5
	Incheon	5
	Kolkata	5
	Kota Kinabalu, Sabah	5
	Makati City	5
	Queenstown	5
	Sendai	5
	Tainan	5
	Teheran	5
	Yeosu	5
	Other	356
	Totals**	2,470

^{**} Please note that the total of the city ranking is higher then the total of the country ranking, because events sometimes take place in more than one city.

Latin- & North America rankings: Number of meetings per country

Rank	Country	#Meetings 2013
1	U.S.A.	829
2	Brazil	315
3	Canada	290
4	Argentina	223
5	Mexico	158
6	Colombia	139
7	Chile	110
8	Peru	64
9	Uruguay	62
10	Panama	61
11	Ecuador	42
12	Guatemala	27
13	Costa Rica	25
14	Paraguay	23
15	Puerto Rico	20
16	Dominican Republic	19
17	Cuba	18
	Venezuela	18
19	Bolivia	17
20	Trinidad & Tobago, W.I.	13
21	El Salvador	9
	Honduras	9
23	Jamaica	7
24	Netherlands Antilles	6
25	Bahamas	4
	Barbados	4
	Nicaragua	4
	Saint Lucia	4
29	Aruba	3
30	Belize	2
	Grenada	2
	Guyana	2
33	Antigua and Barbuda	1
	Bermuda	1
	Haiti	1
	Saint Kitts and Nevis	1
	Surinam	1
	Totals	2,534

50

Latin- & North America rankings: Number of meetings per city

Rank	City	#Meetings 2013
1	Buenos Aires	113
2	Rio de Janeiro	79
3	Montreal, QC	71
4	Sao Paulo	70
5	Toronto, ON	69
6	Panama City	60
7	Santiago de Chile	58
8	Vancouver, BC	57
9	Boston, MA	56
	Massachusetts Conv. Center Authority / Boston Convention & Exhibition Center	www.SignatureBoston.com
10	Lima	54
11	Washington, DC	53
12	Montevideo	49
13	Bogota	47
14	Cartagena	42
	Mexico City	42
16	New York City, NY	36
17	Chicago, IL	35
	San Francisco, Ca	35
19	Medellin	33
20	Cancun, Qr.	29
21	Miami, FL	27
	Quito	27
23	Seattle, Wa	20
24	Cordoba	19
	New Orleans, LA	19
	San Jose	19
27	Asuncion	18
	Las Vegas, NV	18
	Orlando, Fl	18
	Philadelphia, Pa	18
31	San Diego, Ca	17
32	Antigua	16
33	Atlanta, GA	15
	Foz Do Iguacu	15
	Havana	15
	Honolulu, HI	15
37	Florianopolis,Sc	14
	Mendoza	14
	Porto Alegre,Rs	14

Latin- & North America rankings: Number of meetings per city

Latin- & North America rankings: Number of meetings per city

Rank	City	#Meetings 2013
37*	San Juan	14
41	Baltimore, MD	13
	Ottawa, ON	13
	Valparaiso	13
44	Guayaquil	12
	Puebla	12
	Québec City, QC	12
	Vina del Mar	12
48	Belo Horizonte	11
	Calgary, AB	11
	Denver, CO	11
	Punta Cana	11
52	Berkeley, CA	10
	Guatemala City	10
	La Plata	10
	Los Angeles, CA	10
	Madison, Wi	10
	Port of Spain	10
58	Brasilia, DF	9
	Punta del Este	9
	San Antonio, Tx	9
	Victoria, BC	9
62	Dallas, Tx	8
	Fortaleza,Ce	8
	Guadalajara	8
	Houston, TX	8
	Portland, Or	8
	San Salvador	8
	Santo Domingo	8
69	Guanajuato	7
	Nashville, Tn	7
	Natal, Rn	7
	Salt Lake City, Ut	7
	Salvador (Bahia)	7
74	Arequipa	6
	Austin, TX	6
	Bahia Blanca	6
	Bariloche	6
	Caracas	6

Rank	City	#Meetings 2013
74*	Concepcion	6
	Halifax, NS	6
	Isla de Margarita	6
	La Paz	6
	Merida	6
	Minneapolis, MN	6
	Salta	6
	San Jose, Ca	6
	Santa Cruz	6
88	Anchorage, AK	5
	Banff, AB	5
	Campana	5
	Corrientes	5
	Edmonton, AB	5
	Guaruja, SP	5
	Joao Pessoa, Pb	5
	Niagara Falls, ON	5
	Oaxaca	5
	Pilar	5
	Pittsburgh, Pa	5
	Playa del Carmen	5
	Puerto Varas	5
	Recife, Pe	5
	Rosario	5
	San Luis Potosi	5
	Santa Fe	5
	St. Louis, Mo	5
	Waikoloa, Hi	5
	Other	601
	Totals**	2,538

53

^{*} shared ranking continued from previous page

^{**} Please note that the total of the city ranking is higher then the total of the country ranking, because events sometimes take place in more than one city.

^{*} shared ranking continued from previous page

Africa rankings: Number of meetings per country

#Meetings 2013 Country Rank South Africa 118 38 2 Kenya 30 Morocco 18 Tunisia 17 Egypt 17 Ghana 12 Nigeria 12 Tanzania 12 Uganda 10 10 Senegal 8 Ethiopia 8 Zambia 7 13 Botswana 7 Zimbabwe 5 Cameroon Gabon 5 **Ivory Coast** 5 Mauritius 5 5 Mozambique 5 Namibia 4 Rwanda Sudan 4 Togo 4 2 Algeria 2 Angola Congo 2 2 Gambia 2 Malawi Mauritania 2 Burundi 1 1 Cape Verde Lesotho 1 1 Madagascar Mali 1 Niger 1 1 Sierra Leone Totals 375

54

Africa rankings: Number of meetings per city

Rank	City	#Meetings 2013
1	Cape Town	45
2	Durban	25
3	Nairobi	24
4	Johannesburg	18
	Marrakech	18
6	Accra	17
7	Dakar	10
	Mombasa	10
	Pretoria	10
10	Arusha	9
	Cairo	9
	Stellenbosch	9
	Tunis	9
14	Abuja	8
	Addis Ababa	8
16	Casablanca	7
	Gaborone	7
	Sharm el Sheikh	7
19	Kampala	6
20	Hammamet	5
	Libreville	5
	Maputo	5
	Windhoek	5
	Other	101
	Totals**	377

^{**} Please note that the total of the city ranking is higher then the total of the country ranking, because events sometimes take place in more than one city.

www.iccaworld.com

ICCA Head Office

Alpha Tower, De Entree 57 1101 BH Amsterdam The Netherlands

≅ +31 20 398 1919
基 +31 20 699 0781
☑ icca@icca.nl

www.iccaworld.com

ICCA Africa Regional Office

P.O. Box 4957 Atlasville, Boksburg 1465 South Africa

≈ +27 11 973 5138♣ +27 72 273 7230⋈ africa@icca.nl

ICCA Asia Pacific Regional Office Global Research Centre

Suite 7.03, PJ Tower Amcorp Trade Centre 18 Persiaran Barat 46050 Petaling Jaya, Selangor Malaysia

★ +60 3 7955 3343★ +60 3 7955 3348△ asiapacific@icca.nl

ICCA Latin America Regional Office

Plaza Independencia 759 Oficina 763 UY 11100 Montevideo Uruguay

★ +598 2 901 1807
 ★ +598 2 901 1807
 ☑ latino@icca.nl

ICCA Middle East Regional Office

P.O. Box 73477 Dubai, United Arab Emirates

≅ + 971 4 446 7509
 ♣ + 971 4 427 9731
 ⋈ middle.east@icca.nl

ICCA North America Regional Office

Box 6833 Freehold, New Jersey 07728-6833 U.S.A.

★ +1 732 851 6603
 ★ +1 732 851 6584
 ✓ n.america@icca.nl